

## SCORE BY QUARTERS

Team	1st	2nd	3rd	4th	Total
Ohio St.	0	21	10	0	31
Northwestern	0	7	0	0	7

#### SCORING SUMMARY

Qtr	Time	Scoring Play	V-H
2nd	12:34	NU - #12 J.Lausch 8 yd rush (#11 L.Akers kick), 13-92, 05:30	0-7
2nd	06:59	OSU - #1 Q.Judkins 1 yd rush (#38 J.Fielding kick), 12-85, 05:29	7-7
2nd	04:19	OSU - #1 Q.Judkins 1 yd rush (#38 J.Fielding kick), 2-1, 00:56	14-7
2nd	00:47	OSU - #17 C.Tate 25 yd pass from #18 W.Howard (#38 J.Fielding kick), 6-77, 01:57	21-7
3rd	12:11	OSU - #17 C.Tate 8 yd pass from #18 W.Howard (#38 J.Fielding kick), 5-90, 02:44	28-7
3rd	00:44	OSU - #38 J.Fielding 28 yd FG, 9-69, 04:14	31-7

## TIME DETAILS

Kickoff time: 11:01 AM End of Game: 01:57 PM Total elapsed: 02:55

#### OFFICIALS

Referee: Mark Kluczynski Umpire: Keith Vaverchak Linesman: Matt Griebel Line judge: Jim Wharrie Back judge: Justin Staehr Field judge: Larry Neal Side judge: Grady Smith Center judge: Amanda Sauer Replay Official: Mike Conlin

#### WEATHER

Weather: Sunny 52 F Wind: South 11 mph





# FULL GAME

## OHIO ST.

RUSHING	No.	Gain	Loss	Net	TD	Lg	Avg
Quinshon Judkins	15	76	0	76	2	17	' 5.1
TreVeyon Henderson	11	75	1	74	0	19	6.7
James Peoples	4	26	0	26	0	18	6.5
Jeremiah Smith	1	2	0	2	0	2	2.0
Will Howard	1	0	0	0	0	0	0.0
Emeka Egbuka	1	0	5	-5	0	0	-5.0
Totals:	33	179	6	173	2	19	5.2
PASSING	C	-A-I	Yds	TD	Loi	ng	Sack
Will Howard	15	5-24-0	247	2	68	3	0
Emeka Egbuka	C	0-0-0	0	0	0	)	1
Totals	: 15	-24-0	247	2	68	В	1
RECEIVING	TA	R No	. Yard	s Y/	AC	TD	Long
Jeremiah Smith	7	4	100	) 6	52	0	68
Carnell Tate	6	4	52	4	4	2	25
Emeka Egbuka	4	2	25	1	2	0	20
TreVeyon Henderson	2	2	19	1	4	0	12
Gee Scott Jr.	1	1	34		7	0	34
Brandon Inniss	1	1	9	!	5	0	9
Quinshon Judkins	1	1	8		6	0	8
Jelani Thurman	1	0	0	(	0	0	0
Bennett Christian	1	0	0	(	0	0	0
Totals	: 24	1 15	247	' 1 <sup>.</sup>	10	2	68

PUNTING			No.	Yds	Avg	Lo	ng	In20	ТВ
Joe McGuire			2	70	35.0	4	1	2	0
	2	70	35.0	4	1	2	0		
RETURNS Punt				ł	Kickof	f		Inter	cept
	No	Yds	Lg	No	Yds	Lg	No	y Yd	s Lg
David Adolph	1	26	26	0	0	0	0	0	0
Caleb Downs	1	3	3	0	0	0	0	0	0
TreVeyon Henderson	0	0	0	2	21	11	0	0	0
Totals:	2	29	26	2	21	11	0	0	0
FIELD GOALS			Qtr	Ti	ime	Di	st	Re	sult
Jayden Fielding			3rd	00	0:44	28	8	G	DOD
KICKOFFS			No.	Ya	rds	Avg	I	тв	OB
Jayden Fielding			6	38	87	64.5	5	5	0
ALL-PURPOSE			Rush	Rc	v KF	R P	R	IR	Total
TreVeyon Henderson			74	19	) 21	C	)	0	114
Jeremiah Smith			2	100	0 0	C	)	0	102
Quinshon Judkins			76	8	0	C	)	0	84
Carnell Tate			0	52	2 0	C	)	0	52
FUMBLES									

Ohio St. - None

Northwestern - Jack Lausch 1-1

### NORTHWESTERN

RUSHING		No.	Gair	ı	Loss	Net	TC	) L <u>(</u>	j Av	vg
Cam Porter		10	39		2	37	0	12	2 3.	.7
Jack Lausch		14	44		36	8	1	9	0.	.6
Joseph Himon II		3	8		0	8	0	3	2.	.7
A.J. Henning		1	5		0	5	0	5	5.	.0
TEAM		2	0		8	-8	0	0	-4	.0
	Totals:	30	96		46	50	1	12	2 1.	.7
PASSING		c	-A-I		Yds	TD	Lo	ong	Sac	:k
Jack Lausch		21	-35-0		201	0	2	23	4	
Calvin Johnson II		0	-1-0		0	0		0	0	
	Totals:	21	-36-0		201	0	1	23	4	
RECEIVING		TAI	R No	).	Yard	s Y/	AC	TD	Lon	ıg
Bryce Kirtz		10	7	,	92	1	4	0	21	I
A.J. Henning		8	5	;	42	2	8	0	22	2
Cam Porter		3	3	;	14	1	7	0	8	
Marshall Lang		3	2	2	14	1	3	0	15	5
Calvin Johnson II		1	1		23	4	5	0	23	}
Thomas Gordon		4	1		12	1	0	0	12	2
Caleb Komolafe		1	1		3		1	0	3	
Joseph Himon II		1	1		1		C	0	1	
Jack Lausch		1	0	)	0		C	0	0	
Donnie Gray		2	0	)	0		C	0	0	
Hayden Eligon II		2	0	)	0	(	C	0	0	
	Totals:	36	2	1	201	8	8	0	23	3
PUNTING		No.	Yd	s	Avg	Lo	ng	In20	) T	В
Hunter Renner		3	14	3	47.7	5	6	0	C	)
TEAM		1	0		0.0	(	)	0	C	)
	Totals:	4	14	3	35.8	5	6	0	0	)
RETURNS	Pu	-		ł	Kickof	f		Inter	•	
	No Yd	s L	g N	0	Yds	Lg	No	) Yo	ls L	.g
Totals:	0 0	0		)	0	0	0	0	)   (	0
FIELD GOALS		Qt	r	Т	ime	Di	st	R	esult	

FIELD GOALS	Qtr	IIM	e	Dist	R	esuit
KICKOFFS	No.	Yard	s .	Avg	ΤВ	OB
Luke Akers	2	116		58.0	0	0
ALL-PURPOSE	Rush	Rcv	KR	PR	IR	Total
Bryce Kirtz	0	92	0	0	0	92
Cam Porter	37	14	0	0	0	51
A.J. Henning	5	42	0	0	0	47
Calvin Johnson II	0	23	0	0	0	23





FULL GAME	OSU	NU
FIRST DOWNS	19	17
Rushing	10	6
Passing	9	9
Penalty	0	2
NET YARDS RUSHING	173	50
Rushing Attempts	33	30
Average Per Rush	5.2	1.7
Rushing Touchdowns	2	1
Yards Gained Rushing	179	96
Yards Lost Rushing	6	46
NET YARDS PASSING	247	201
Completions-Attempts-Int	15-24-0	21-36-0
Average Per Attempt	10.3	5.6
Average Per Completion	16.5	9.6
Passing Touchdowns	2	0
TOTAL OFFENSE YARDS	420	251
Total offense plays	57	66
Average Gain Per Play	7.4	3.8
Fumbles: Number-Lost	0-0	3-1
Penalties: Number-Yards	3-32	2-10
PUNTS-YARDS	2-70	4-143
Average Yards Per Punt	35.0	35.8
Net Yards Per Punt	35	35
Inside 20	2	0
50+ Yards	0	1
Touchbacks	0	0
Fair catch	2	2
KICKOFF-YARDS	6-387	2-116
Average Yards Per Kickoff	64.5	58.0
Net Yards Per Kickoff	40	47.5
Touchbacks	5	0
Fair Catch Yards	22	0
Punt returns: Number-Yards-TD	2-29-0	0-0-0
Average Per Return	14.5	0.0
Kickoff returns: Number-Yds-TD	2-21-0	0-0-0
Average Per Return	10.5	0.0
nterceptions: Number-Yds-TD	0-0-0	0-0-0
- Fumble Returns: Number-Yds-TD	1-17-0	0-0-0
Aiscellaneous Yards	0	0
Possession Time	28:00	32:00
1st Quarter	05:00	10:00
2nd Quarter	08:28	06:32
3rd Quarter	07:03	07:57
4th Quarter	07:29	07:31
Third-Down Conversions	4-10	6-16
Fourth-Down Conversions	2-3	2-4
Red-Zone Scores-Chances	4-4	1-4
Touchdowns	3	1
Field goals	1	0
Sacks By: Number-Yards	4-36	1-5
PAT Kicks	4-4	1-1
2Pts Conversions	0-0	0-0
Field Goals	1-1	0-0
Points off Turnover	0	0





## FULL GAME OHIO ST.

#	Name	Sol	o Ast	Total	Sacks-Yds	TFL-Yds	FF	FR-Yds	Int-Yds	BrUp	Blks	QBH
20	Arvell Reese	2	5	7	0.5-5	0.5-5	0	0-0	0-0	0	0	1
33	Jack Sawyer	2	5	7	0.0-0	0.0-0	1	0-0	0-0	0	0	3
6	Sonny Styles	5	1	6	2.0-16	2.0-16	0	0-0	0-0	2	0	0
0	Cody Simon	3	3	6	0.0-0	0.0-0	0	0-0	0-0	0	0	0
2	Caleb Downs	3	3	6	0.0-0	1.0-1	0	0-0	0-0	0	0	0
10	Denzel Burke	5	0	5	0.0-0	0.0-0	0	0-0	0-0	1	0	0
8	Lathan Ransom	4	0	4	0.0-0	1.0-2	0	0-0	0-0	0	0	0
24	Jermaine Matthews Jr.	3	1	4	0.0-0	0.0-0	0	0-0	0-0	0	0	0
7	Jordan Hancock	2	1	3	0.0-0	0.0-0	0	0-0	0-0	1	0	0
18	Jaylen McClain	1	2	3	0.0-0	0.0-0	0	0-0	0-0	0	0	0
3	Lorenzo Styles Jr.	1	0	1	0.0-0	0.0-0	0	0-0	0-0	1	0	0
58	Ty Hamilton	1	0	1	0.0-0	0.0-0	0	0-0	0-0	0	0	0
1	Davison Igbinosun	1	0	1	0.0-0	0.0-0	0	1-17	0-0	1	0	0
9	Malik Hartford	1	0	1	0.0-0	0.0-0	0	0-0	0-0	0	0	0
91	Tyleik Williams	0	1	1	0.0-0	0.0-0	0	0-0	0-0	0	0	0
97	Kenyatta Jackson Jr.	0	1	1	0.5-5	0.5-5	0	0-0	0-0	0	0	0
92	Caden Curry	0	1	1	0.5-5	0.5-5	0	0-0	0-0	0	0	0
12	Bryce West	0	1	1	0.0-0	0.0-0	0	0-0	0-0	0	0	0
11	C.J. Hicks	0	1	1	0.5-5	0.5-5	0	0-0	0-0	0	0	0
82	David Adolph	0	0	0	0.0-0	0.0-0	0	0-0	0-0	0	1	0
	Tota	als 34	26	60	4.0-36	6.0-39	1	1-17	0-0	6	1	4

# NORTHWESTERN

# Nam	ne		Solo	Ast	Total	Sacks-Yds	TFL-Yds	FF	FR-Yds	Int-Yds	BrUp	Blks	QBH
57 Grey	yson Metz		5	3	8	0.0-0	0.0-0	0	0-0	0-0	0	0	0
13 Josh	h Fussell		4	3	7	0.0-0	0.0-0	0	0-0	0-0	1	0	0
6 Robe	pert Fitzgerald		3	4	7	1.0-5	1.0-5	0	0-0	0-0	0	0	0
37 Mac	c Uihlein		4	2	6	0.0-0	0.0-0	0	0-0	0-0	0	0	0
21 Dam	non Walters		2	4	6	0.0-0	0.0-0	0	0-0	0-0	0	0	0
9 Brac	den Turner		2	4	6	0.0-0	0.0-0	0	0-0	0-0	1	0	0
8 Devi	vin Turner		2	2	4	0.0-0	0.0-0	0	0-0	0-0	0	0	0
91 Aida	an Hubbard		2	2	4	0.0-0	0.0-0	0	0-0	0-0	0	0	1
90 Carr	mine Bastone		1	2	3	0.0-0	0.0-0	0	0-0	0-0	0	0	0
95 Naje	ee Story		1	1	2	0.0-0	0.5-1	0	0-0	0-0	0	0	1
65 Jack	kson Carsello		1	0	1	0.0-0	0.0-0	0	0-0	0-0	0	0	0
51 Mile	es Crutchley		1	0	1	0.0-0	0.0-0	0	0-0	0-0	0	0	0
53 Jaid	den Cameron		1	0	1	0.0-0	0.0-0	0	0-0	0-0	0	0	0
0 Coc	o Azema		1	0	1	0.0-0	0.0-0	0	0-0	0-0	1	0	0
94 Regi	jinald Pearson		0	1	1	0.0-0	0.0-0	0	0-0	0-0	0	0	0
12 Eva	an Smith		0	1	1	0.0-0	0.0-0	0	0-0	0-0	0	0	0
5 Keni	nny Soares Jr.		0	1	1	0.0-0	0.0-0	0	0-0	0-0	0	0	0
97 Sea	an McLaughlin		0	1	1	0.0-0	0.5-0	0	0-0	0-0	0	0	0
33 Bray	ydon Brus		0	1	1	0.0-0	0.0-0	0	0-0	0-0	0	0	0
43 Will	Halkyard		0	1	1	0.0-0	0.0-0	0	0-0	0-0	0	0	0
15 Bren	ndan Flakes		0	1	1	0.0-0	0.0-0	0	0-0	0-0	0	0	0
		Totals	30	34	64	1.0-5	2.0-6	0	0-0	0-0	3	0	2





#### OHIO ST.

##

1

17

18

2

4

56

70

74

75

77

88

##

0

1

10

2

33

44

58

6

7

8

91

Pos

RB

WR

QB

WR

WR

OL

OL

OL

OL

OL

ΤE

Pos

LB

CB

DB

DB

DE

DL

DL

LB

CB

S

DL

## NORTHWESTERN


OFFENSE	Pos	##	OFFENSE
Judkins, Quinshon	RB	1	Porter, Cam
Tate, Carnell	QB	12	Lausch, Jack
Howard, Will	WR	17	Kirtz, Bryce
Egbuka, Emeka	OL	56	Thompson, Josh
Smith, Jeremiah	OL	62	Oratokhai, Ezomo
McLaughlin, Seth	OL	65	Carsello, Jackson
Fryar, Josh	WR	7	Johnson II, Calvin
Jackson, Donovan	OL	71	Wrather, Ben
Hinzman, Carson	OL	72	Tiernan, Caleb
Tshabola, Tegra	WR	8	Henning, A.J.
Scott Jr., Gee	TE	87	Gordon, Thomas
DEFENSE	Pos	##	DEFENSE
DEFENSE Simon, Cody	Pos DB	<b>##</b> 13	<b>DEFENSE</b> Fussell, Josh
			-
Simon, Cody	DB	13	Fussell, Josh
Simon, Cody Igbinosun, Davison	DB DB	13 21	Fussell, Josh Walters, Damon
Simon, Cody Igbinosun, Davison Burke, Denzel	DB DB LB	13 21 37	Fussell, Josh Walters, Damon Uihlein, Mac
Simon, Cody Igbinosun, Davison Burke, Denzel Downs, Caleb	DB DB LB DE	13 21 37 41	Fussell, Josh Walters, Damon Uihlein, Mac Pate, Jaylen
Simon, Cody Igbinosun, Davison Burke, Denzel Downs, Caleb Sawyer, Jack	DB DB LB DE LB	13 21 37 41 57	Fussell, Josh Walters, Damon Uihlein, Mac Pate, Jaylen Metz, Greyson
Simon, Cody Igbinosun, Davison Burke, Denzel Downs, Caleb Sawyer, Jack Tuimoloau, JT	DB DB LB DE LB DB	13 21 37 41 57 6	Fussell, Josh Walters, Damon Uihlein, Mac Pate, Jaylen Metz, Greyson Fitzgerald, Robert
Simon, Cody Igbinosun, Davison Burke, Denzel Downs, Caleb Sawyer, Jack Tuimoloau, JT Hamilton, Ty	DB DB LB DE LB DB DB	13 21 37 41 57 6 8	Fussell, Josh Walters, Damon Uihlein, Mac Pate, Jaylen Metz, Greyson Fitzgerald, Robert Turner, Devin
Simon, Cody Igbinosun, Davison Burke, Denzel Downs, Caleb Sawyer, Jack Tuimoloau, JT Hamilton, Ty Styles, Sonny	DB DB LB DE LB DB DB DB DB	13 21 37 41 57 6 8 9	Fussell, Josh Walters, Damon Uihlein, Mac Pate, Jaylen Metz, Greyson Fitzgerald, Robert Turner, Devin Turner, Braden

#### Ohio St.

11-Inniss, Brandon, 11-Hicks, C.J., 12-West, Bryce, 13-Rodgers, Bryson, 15-Thurman, Jelani, 18-McClain, Jaylen, 20-Reese, Arvell, 20-Peoples, James, 24-Matthews Jr., Jermaine, 26-Pierce, Payton, 3-Styles Jr., Lorenzo, 32-Jones, Brenton, 32-Henderson, TreVeyon, 33-Brown, Devin, 36-Powers, Gabe, 38-Fielding, Jayden, 39-Velazquez, Joey, 42-McGuire, Joe, 43-Ferlmann, John, 49-Gurd, Patrick, 51-Montgomery, Luke, 53-Smith Jr., Will, 62-Padilla, Joshua, 67-Siereveld, Austin, 68-Fitzpatrick, George, 69-Moore, Ian, 82-Adolph, David, 85-Christian, Bennett, 86-LeBlanc, Max, 9-Hartford, Malik, 9-Ballard, Jayden, 92-Curry, Caden, 93-Kanu, Hero, 95-Malone, Tywone, 96-Houston, Eddrick, 97-Jackson Jr., Kenyatta, 98-McDonald, Kayden

#### Northwestern

0-Azema, Coco, 11-Gray, Donnie, 11-Akers, Luke, 12-Smith, Evan, 14-DeHaan, Joe, 15-Flakes, Brendan, 2-Olges, Duke, 25-Komolafe, Caleb, 26-Kunickis III, Albert, 29-Anderson, Grissim, 31-Arthurs, Jake, 33-Brus, Braydon, 38-Taylor, Noah, 4-Saka, Anto, 42-Glover, Nigel, 43-Halkyard, Will, 47-Kilbane, Michael, 5-Soares Jr., Kenny, 51-Crutchley, Miles, 53-Cameron, Jaiden, 6-Himon II, Joseph, 80-Eligon II, Hayden, 84-Welcing, Hunter, 88-Lang, Marshall, 95-Story, Najee, 97-McLaughlin, Sean, 99-Renner, Hunter







# OHIO ST.

			Drive Start	ed		Drive E	Ended	Consu	med
Team	Qtr	Spot	Time	Obtained	Spot	Time	How lost	PI - Yds	TOP
OSU	1st	OSU33	08:04	Fumble	NU37	03:04	Punt	10 - 30	05:00
OSU	2nd	OSU15	12:28	Kickoff	NU00	06:59	<b>*TOUCHDOWN</b>	12 - 85	05:29
OSU		NU01	05:15	Punt	NU00	04:19	<b>*TOUCHDOWN</b>	2 - 1	00:56
OSU		OSU23	02:44	Punt	NU00	00:47	<b>*TOUCHDOWN</b>	6 - 77	01:57
OSU	3rd	OSU10	14:55	Kickoff	NU00	12:11	<b>*TOUCHDOWN</b>	5 - 90	02:44
OSU		OSU21	04:58	Downs	NU10	00:44	*FIELD GOAL	9 - 69	04:14
OSU	4th	OSU22	14:07	Punt	OSU42	11:19	Punt	5 - 20	02:48
OSU		OSU36	09:14	Punt	NU36	06:26	Downs	6 - 28	02:48
OSU		OSU16	01:53	Downs	OSU41	00:00	End of half	3 - 25	01:53

Ohio St.	Q1	Q2	Q3	Q4	H1	H2	Total
Time of possession	05:00	08:28	07:03	07:29	13:28	14:32	28:00
3rd down conversions	1-3	1-2	1-2	1-3	2-5	2-5	4-10
Average field position	OSU33	OSU46	OSU16	OSU25	OSU43	OSU21	OSU31
4th down conversions	1-1	1-1	0-0	0-1	2-2	0-1	2-3

# NORTHWESTERN

			Drive Star	ted		Drive	Ended		Consu	ımed
Team	Qtr	Spot	Time	Obtained	Spot	Time	Hov	v lost PI - Yd		TOP
NU	1st	NU25	15:00	Kickoff	OSU16	08:04	Fu	mble	11 - 59	06:56
NU		NU08	03:04	Punt	OSU00	12:34	*TOUC	HDOWN	13 - 92	05:30
NU	2nd	NU25	06:59	Kickoff	NU27	05:15	Р	unt	3 - 2	01:44
NU		NU25	04:19	Kickoff	NU33	02:44	Р	unt	3 - 8	01:35
NU		NU25	00:47	Kickoff	NU26	00:00	End	of half	3 - 1	00:47
NU	3rd	NU25	12:11	Kickoff	OSU21	04:58	Do	wns	13 - 54	07:13
NU		NU25	00:44	Kickoff	NU25	14:07	Р	unt	3 - 0	01:37
NU	4th	NU17	11:19	Punt	NU21	09:14	Р	unt	4 - 4	02:05
NU		NU36	06:26	Downs	OSU16	01:53	Do	wns	13 - 48	04:33
Northwest	tern			Q1	Q2	Q3	Q4	H1	H2	Total
Time of po	ossession			10:00	06:32	07:57	07:31	16:32	15:28	32:00
3rd down d	conversions			4-5	0-3	1-4	1-4	4-8	2-8	6-16
Average fi	eld position			NU17	NU25	NU25	NU27	NU22	NU26	NU23
4th down o	conversions			0-0	0-0	1-2	1-2	0-0	2-4	2-4





			Drive Start	ed		Drive E	Ended	Consu	med
Team	Qtr	Spot	Time	Obtained	Spot	Time	How lost	PI - Yds	TOP
NU	1st	NU25	15:00	Kickoff	OSU16	08:04	Fumble	11 - 59	06:56
OSU		OSU33	08:04	Fumble	NU37	03:04	Punt	10 - 30	05:00
NU		NU08	03:04	Punt	OSU00	12:34	<b>*TOUCHDOWN</b>	13 - 92	05:30
OSU	2nd	OSU15	12:28	Kickoff	NU00	06:59	<b>*TOUCHDOWN</b>	12 - 85	05:29
NU		NU25	06:59	Kickoff	NU27	05:15	Punt	3 - 2	01:44
OSU		NU01	05:15	Punt	NU00	04:19	<b>*TOUCHDOWN</b>	2 - 1	00:56
NU		NU25	04:19	Kickoff	NU33	02:44	Punt	3 - 8	01:35
OSU		OSU23	02:44	Punt	NU00	00:47	<b>*TOUCHDOWN</b>	6 - 77	01:57
NU		NU25	00:47	Kickoff	NU26	00:00	End of half	3 - 1	00:47
OSU	3rd	OSU10	14:55	Kickoff	NU00	12:11	<b>*TOUCHDOWN</b>	5 - 90	02:44
NU		NU25	12:11	Kickoff	OSU21	04:58	Downs	13 - 54	07:13
OSU		OSU21	04:58	Downs	NU10	00:44	*FIELD GOAL	9 - 69	04:14
NU		NU25	00:44	Kickoff	NU25	14:07	Punt	3 - 0	01:37
OSU	4th	OSU22	14:07	Punt	OSU42	11:19	Punt	5 - 20	02:48
NU		NU17	11:19	Punt	NU21	09:14	Punt	4 - 4	02:05
OSU		OSU36	09:14	Punt	NU36	06:26	Downs	6 - 28	02:48
NU		NU36	06:26	Downs	OSU16	01:53	Downs	13 - 48	04:33
OSU		OSU16	01:53	Downs	OSU41	00:00	End of half	3 - 25	01:53



# **1st Quarter**

Ohio St. wins toss and defers; NU will receive; OSU will defend West end-zone. (15:00) #38 J.Fielding kickoff 65 yards to the NU00, Touchback.

New		dive starts at 15:00	
		drive starts at 15:00	
	NU25	(15:00) No Huddle-Shotgun #12 J.Lausch rush middle for 3 yards gain to the NU28 (#7 J.Hancock).	
2-7	NU28	(14:30) Shotgun #12 J.Lausch sacked for loss of 5 yards to the NU23 (#6 S.Styles).	
3-12	NU23	(13:43) Shotgun #1 C.Porter rush right for 12 yards gain to the NU35 (#6 S.Styles; #7 J.Hancock), 1ST DOWN.	R1
1-10	NU35	(13:04) Shotgun #12 J.Lausch pass complete short right to #8 A.Henning caught at NU32, for 2 yards to the NU37 (#20	
		A.Reese).	
2-8	NU37	(12:18) Shotgun #1 C.Porter rush middle for 7 yards gain to the NU44 (#8 L.Ransom).	
3-1	NU44	(11:31) Shotgun #12 J.Lausch pass complete short middle to #17 B.Kirtz caught at OSU40, for 20 yards to the OSU36 (#0	P2
01	11011		
		C.Simon), 1ST DOWN.	
		(10:46) Shotgun #1 C.Porter rush left for 0 yards to the OSU36 (#91 T.Williams; #33 J.Sawyer).	
2-10	OSU36	(10:06) Shotgun #12 J.Lausch pass complete short middle to #88 M.Lang caught at OSU31, for 15 yards to the OSU21 (#8	P3
		L.Ransom), IST DOWN.	
1 10	OSU21	(09:16) Shotgun #6 J.Himon II rush left for 3 yards gain to the OSU18 (#20 A.Reese; #33 J.Sawyer).	
		(08:30) Shotgun #12 J.Lausch pass incomplete short left to #87 T.Gordon thrown to OSU06 QB hurried by #20 A.Reese.	
3-7	OSU18	(08:10) Shotgun #12 J.Lausch rush left for 2 yards gain to the OSU16 fumbled by #12 J.Lausch at OSU16 forced by #33	
		J.Sawyer recovered by OSU #1 D.Igbinosun at OSU16 #1 D.Igbinosun return 17 yards to the OSU33 (#65 J.Carsello).	
		11 plays, 59 yards, 06:56	
Ohi	St drive	starts at 08:04	
1-10	08033	(08:03) No Huddle-Shotgun #18 W.Howard pass complete short middle to #1 Q.Judkins caught at OSU35, for 8 yards to the	
		OSU41 (#8 D.Turner; #57 G.Metz).	
2-2	OSU41	(07:33) No Huddle-Shotgun #1 Q.Judkins rush middle for 0 yards to the OSU41 (#91 A.Hubbard).	
3-2	<b>OSU41</b>	(06:59) No Huddle-Shotgun #1 Q.Judkins rush middle for 8 yards gain to the OSU49 (#8 D.Turner; #94 R.Pearson), 1ST	R1
02	00041	DOWN.	
	001140		
1-10	05049	(06:23) No Huddle-Shotgun #18 W.Howard pass incomplete short left to #4 J.Smith thrown to NU40 QB hurried by #91	
		A.Hubbard.	
2-10	OSU49	(06:19) No Huddle-Shotgun #1 Q.Judkins rush right for 4 yards gain to the NU47 (#6 R.Fitzgerald; #13 J.Fussell).	
3-6	NU47	(05:43) No Huddle-Shotgun #18 W.Howard pass complete short left to #17 C.Tate caught at NU43, for 5 yards to the NU42	
00	110-17	(#12 E.Smith; #21 D.Walters).	
	NULLO		<b>D</b> 0
4-1	NU42	(05:03) No Huddle-Shotgun #1 Q.Judkins rush middle for 4 yards gain to the NU38 (#37 M.Uihlein; #5 K.Soares Jr.), 1ST	R2
		DOWN.	
1-10	NU38	(04:25) No Huddle-Shotgun #2 E.Egbuka sacked for loss of 5 yards to the NU43 (#6 R.Fitzgerald).	
	NU43	(03:51) No Huddle-Shotgun #18 W.Howard pass complete short left to #4 J.Smith caught at NU39, for 6 yards to the NU37	
210	110+0	(#13 J.Fussell), out of bounds.	
~ ~	NU 107		
3-9		(03:21) No Huddle-Shotgun #18 W.Howard pass incomplete deep left to #4 J.Smith thrown to NU00.	
4-9	NU37	(03:04) #42 J.McGuire punt 29 yards to the NU08 fair catch by #8 A.Henning at NU08.	
		10 plays, 30 yards, 05:00	
Nor	hwestern	drive starts at 03:04	
	NU08		
1-10	11000	(03:00) Shotgun #12 J.Lausch pass complete short left to #17 B.Kirtz caught at NU13, for 5 yards to the NU13 (#24	
		J.Matthews Jr.).	
2-5	NU13	(02:16) Shotgun #12 J.Lausch pass complete deep left to #17 B.Kirtz caught at NU33, for 21 yards to the NU34 (#10	P4
		D.Burke), out of bounds, 1ST DOWN.	
1-10	NU34	(01:45) Shotgun #6 J.Himon II rush left for 2 yards gain to the NU36 (#20 A.Reese; #0 C.Simon).	
		(0.157) Shotquin #0.0.1 million in tubin left for 2 yalds giain to the 10000 (#20 All tesses, #0.0.0.00000).	DE
2-8	NU36	(00:57) Shotgun #12 J.Lausch pass complete deep right to #8 A.Henning caught at OSU42, for 22 yards to the OSU42, out	P5
		of bounds at OSU42, 1ST DOWN.	
1-10	OSU42	(00:42) Shotgun #12 J.Lausch rush right for 0 yards to the OSU42 (#10 D.Burke), out of bounds.	
		(00:06) Shotgun #12 J.Lausch rush middle for 9 yards gain to the OSU33 (#0 C.Śimon; #2 C.Downs).	
	500 IE		

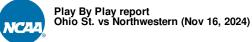
	Time				owns		Conve	ersions			
Summary	Score	Poss	R	Ρ	Х	Т	3rd	4td	Rushing	Passing	Penalties
Ohio St.	0	05:00	2	0	0	2	1-3	1-1	5-11	3-5-0-19	0-0
Northwestern	0	10:00	1	4	0	5	2-3	0-0	10-33	6-7-0-85	0-0





FIRST QUARTER									OSU				NU		
Score									0				0		
FIRST DOWNS									2				5		
RUSHES-YARDS (NE	T)								5-11				10-33	3	
PASSING YDS (NET)	)								19				85		
Passes Cmp-Att-Int									3-5-0				6-7-0	)	
TOTAL OFFENSE PL	AYS-YAF	RDS							10-30				17-11	8	
Fumble Returns-Yards	3								1-17				0-0		
Punt Returns-Yards									0-0				0-0		
Kickoff Returns-Yards	;								0-0				0-0		
Interception Returns-Y	ards								0-0				0-0		
Punts (Number-Avg)									1-29.0				0-0.0	)	
Fumbles-Lost									0-0				1-1		
Penalties-Yards									0-0				0-0		
Possession Time									05:00				10:00	)	
Third-Down Conversion	ns								1 of 3				2 of 3	3	
Fourth-Down Convers	ions								1 of 1				0 of (	)	
Red-Zone Scores-Cha	inces								0-0				1-2		
		оню	ST.						NOF	RTHWE	ESTERN	1			
Rushing	No.	Gain	Loss	Net	TD	Lg	Avg	Rushing	No.	Gain	Loss	Net	TD	Lg	Avg
Quinshon Judkins	4	16	0	16	0	8	4.0	Cam Porter	3	19	0	19	0	12	6.3
Emeka Egbuka	1	0	5	-5	0	0	-5.0	Jack Lausch	5	14	5	9	0	9	1.8
								Joseph Himon II	2	5	0	5	0	3	2.5
Passing	C-A-I	Y	′ds T	D	Long		Sack	Passing	C-A-I	Y	ds 1	D	Long	J	Sack
Will Howard	3-5-0		19	0	8		0	Jack Lausch	6-7-0	8	35	0	22		1
Emeka Egbuka	0-0-0		0	0	0		1								
Receiving	TAR	No.	Yards	YA	с т	D	Long	Receiving	TAR	No.	Yards	YA	AC	TD	Long
Quinshon Judkins	1	1	8	6	5	0	8	Bryce Kirtz	3	3	46	5	5	0	21
Jeremiah Smith	3	1	6	2		0	6	A.J. Henning	2	2	24	5	5	0	22
Carnell Tate	1	1	5	1		0	5	Marshall Lang	1	1	15	1	0	0	15
								Thomas Gordon	1	0	0	(	)	0	0
Punting	No.	Yds	Avg	Lon	ig l	n20	ТВ	Punting	No.	Yds	Avg	Lor	ng	In20	тв
Joe McGuire	1	29	29.0	29	)	1	0								
Punt Returns	No.		Yards	٦	ΓD	L	.ong	Punt Returns	No.		Yards		TD	L	ong
Kick Returns	No.		Yards	٦	ΓD	L	.ong	Kick Returns	No.		Yards		TD	L	.ong
Tackles	UA-A	4	Total	S	Sacks		TFL	Tackles	UA-/	4	Total	{	Sacks		TFL
Arvell Reese	1-2		3		0.0		0.0	Devin Turner	0-2		2		0.0		0.0
Cody Simon	1-2		3		0.0		0.0	Josh Fussell	1-1		2		0.0		0.0
Jack Sawyer	1-2		3		0.0		0.0	Robert Fitzgerald	1-1		2		1.0		1.0
Denzel Burke	2-0		2		0.0		0.0	Aidan Hubbard	1-0		1		0.0		0.0
Qtr Time Scoring	Dlav														V-H





		2nd Quarter	
	OSU31	(14:54) Shotgun #1 C.Porter rush middle for 2 yards gain to the OSU31 (#20 A.Reese; #0 C.Simon), 1ST DOWN. (14:15) Shotgun #12 J.Lausch pass incomplete deep right to #8 A.Henning thrown to OSU00.	R6
		(14:08) Shotgun #12 J.Lausch pass incomplete short right to #87 T.Gordon thrown to OSU18 QB hurried by #33 J.Sawyer. (14:00) Shotgun #12 J.Lausch pass complete short middle to #17 B.Kirtz caught at OSU22, for 12 yards to the OSU19 (#10 D.Burke), 1ST DOWN.	P7
2-10	OSU19 OSU08	<ul> <li>(13:23) Shotgun #7 C.Johnson II pass incomplete short left to #12 J.Lausch thrown to OSU22 broken up by #6 S.Styles.</li> <li>(13:18) Shotgun #1 C.Porter rush middle for 11 yards gain to the OSU08 (#2 C.Downs), 1ST DOWN.</li> <li>(12:38) Shotgun #12 J.Lausch rush middle for 8 yards gain to the OSU00 TOUCHDOWN, clock 12:34.</li> <li>#11 L.Akers kick attempt good (H: #99 H.Renner, LS: #43 W.Halkyard).</li> </ul>	R8
		Ohio St. 0, Northwestern 7.	
Ohio	) St. drive	<i>13 plays, 92 yards, 05:30</i> (12:34) #11 L.Akers kickoff 61 yards to the OSU04 #32 T.Henderson return 11 yards to the OSU15 (#9 B.Turner). e starts at 12:28	
2-11	OSU14	(12:27) No Huddle-Shotgun #32 T.Henderson rush middle for 1 yard loss to the OSU14 (#95 N.Story; #97 S.McLaughlin). (11:48) No Huddle-Shotgun #32 T.Henderson rush left for 3 yards gain to the OSU17 (#13 J.Fussell). (11:14) No Huddle-Shotgun #18 W.Howard pass complete short middle to #2 E.Egbuka caught at OSU34, for 20 yards to	P3
1-10	OSU37	the OSU37 (#6 R.Fitzgerald), 1ST DOWN. (10:37) No Huddle-Shotgun #32 T.Henderson rush right for 11 yards gain to the OSU48 (#13 J.Fussell; #21 D.Walters), out of bounds, 1ST DOWN.	R4
2-10	OSU48 OSU48 NU45	(10:07) No Huddle-Shotgun #18 W.Howard pass incomplete deep left to #2 E.Egbuka thrown to NU31. (10:04) No Huddle-Shotgun #1 Q.Judkins rush left for 7 yards gain to the NU45 (#13 J.Fussell), out of bounds. (09:29) No Huddle-Shotgun #18 W.Howard pass incomplete short middle to #15 J.Thurman thrown to NU34 broken up by #9 B.Turner.	
4-3	NU45	(09:23) No Huddle-Shotgun #18 W.Howard pass complete short middle to #4 J.Smith caught at NU34, for 14 yards to the NU31 (#57 G.Metz), 1ST DOWN. (08:47) Timeout by NU.	P5
	NU31 NU27	(08:42) No Huddle-Shotgun #32 T.Henderson rush right for 4 yards gain to the NU27 (#90 C.Bastone). (08:04) No Huddle-Shotgun #18 W.Howard pass complete short right to #4 J.Smith caught at NU18, for 12 yards to the	P6
1-10	NU15	NU15 (#9 B.Turner; #6 R.Fitzgerald), 1ST DOWN. (07:38) No Huddle-Shotgun #18 W.Howard pass complete short middle to #17 C.Tate caught at NU01, for 14 yards to the NU01, End Of Play, 1ST DOWN.	P7
1-G	NU01 NU03	(07:00) No Huddle-Shotgun #1 Q.Judkins rush left for 1 yard gain to the NU00 TOUCHDOWN, clock 06:59. #38 J.Fielding kick attempt good (H: #42 J.McGuire, LS: #43 J.Ferlmann).	
		Ohio St. 7, Northwestern 7. 12 plays, 85 yards, 05:29	
		(06:59) #38 J.Fielding kickoff 65 yards to the NU00, Touchback.	
1-10 2-10	hwestern NU25 NU25 NU31	drive starts at 06:59 (06:56) Shotgun #12 J.Lausch pass incomplete deep right to #11 D.Gray thrown to OSU40 broken up by #10 D.Burke. (06:42) Shotgun #12 J.Lausch rush left for 6 yards gain to the NU31 (#8 L.Ransom). (05:55) Shotgun Northwestern rush middle for 4 yards loss to the NU27 fumbled by Northwestern at NU31 recovered by NU	
4-8	NU27	<ul> <li>#72 C.Tiernan at NU27, End Of Play.</li> <li>(05:15) #99 H.Renner punt 0 yards to the NU27 blocked by #82 D.Adolph, out of bounds at NU01.</li> <li>3 plays, 2 yards, 01:44</li> </ul>	
		e starts at 05:15 (05:10) No Lluddlo, Sheteur, #10 Willowerd ruch middle far 0 verde to the NU01 (#07 Milliblein, #00 D.Bruc)	
	NU01 NU01	<ul> <li>(05:12) No Huddle-Shotgun #18 W.Howard rush middle for 0 yards to the NU01 (#37 M.Uihlein; #33 B.Brus).</li> <li>(04:23) Timeout by OSU.</li> <li>(04:19) No Huddle-Shotgun #1 Q.Judkins rush middle for 1 yard gain to the NU00 TOUCHDOWN, clock 04:19.</li> </ul>	
	NU03	#38 J.Fielding kick attempt good (H: #42 J.McGuire, LS: #43 J.Ferlmann).	
		Ohio St. 14, Northwestern 7.	
		<i>2 plays, 1 yards, 00:56</i> (04:19) #38 J.Fielding kickoff 65 yards to the NU00, Touchback. <b>drive starts at 04:19</b>	
1-10 2-7	NU25 NU28	<ul> <li>(04:15) Shotgun #12 J.Lausch pass complete short middle to #8 A.Henning caught at NU22, for 3 yards to the NU28 (#33 J.Sawyer).</li> <li>(03:39) Shotgun #12 J.Lausch pass complete short left to #8 A.Henning caught at NU30, for 5 yards to the NU33 (#24</li> </ul>	
3-2	NU33	J.Matthews Jr.). (02:50) Shotgun #12 J.Lausch pass incomplete short right to #80 H.Eligon II thrown to NU48 QB hurried by #33 J.Sawyer.	
4-2	NU33	(02:49) #99 H.Renner punt 44 yards to the OSU23 fair catch by #2 C.Downs at OSU23. 3 plays, 8 yards, 01:35	
		e starts at 02:44 (02:30) No Huddle-Shotgun #32 T.Henderson rush middle for 4 yards gain to the OSU27 (#37 M.Uihlein).	
2-6		(02:09) No Huddle-Shotgun #18 W.Howard pass complete deep middle to #88 G.Scott Jr. caught at NU46, for 34 yards to the NU39 (#57 G.Metz), 1ST DOWN.	P8
	NU39	(02:00) No Huddle-Shotgun #18 W.Howard pass incomplete deep middle to #17 C.Tate thrown to NU19 QB hurried by #95 N.Story.	DO
	NU39 NU27 NU25	<ul> <li>(01:50) No Huddle-Shotgun #32 T.Henderson rush middle for 12 yards gain to the NU27 (#51 M.Crutchley), 1ST DOWN.</li> <li>(01:28) No Huddle-Shotgun #32 T.Henderson rush middle for 2 yards gain to the NU25 (#95 N.Story).</li> <li>(00:53) No Huddle-Shotgun #18 W.Howard pass complete deep right to #17 C.Tate caught at NU00, for 25 yards to the</li> </ul>	R9 P10
	NU03	NU00 TOUCHDOWN, clock 00:47, 1ST DOWN. #38 J.Fielding kick attempt good (H: #42 J.McGuire, LS: #43 J.Ferlmann).	
		Ohio St. 21, Northwestern 7.	
		6 plays, 77 yards, 01:57	

POWERED BY genius sports

6 plays, 77 yards, 01:57 (00:47) #38 J.Fielding kickoff 62 yards to the NU03 fair catch by #6 J.Himon II at NU03.



## Northwestern drive starts at 00:47

1-10 NU25 (00:45) Shotgun #12 J.Lausch rush left for 2 yards gain to the NU27 (#0 C.Simon). (00:40) Timeout by OSU. 2-8 NU27 PENALTY NU False Start (#87 T.Gordon) 5 yards from NU27 to NU22. NO PLAY.

2-13 NU22

(00:37) Shotgun #1 C.Porter rush right for 3 yards gain to the NU25 (#33 J.Sawyer; #2 C.Downs).
(00:35) Timeout by OSU.
(00:31) Shotgun #1 C.Porter rush middle for 1 yard gain to the NU26 (#33 J.Sawyer; #2 C.Downs). 3-10 NU25

3 plays, 1 yards, 00:47

		Time		1st D	owns		Conve	ersions			
Summary	Score	Poss	R	Р	Х	Т	3rd	4td	Rushing	Passing	Penalties
Ohio St.	21	08:28	2	6	0	8	1-2	1-1	11-44	6-9-0-119	0-0
Northwestern	7	06:32	2	1	0	3	2-5	0-0	8-29	3-8-0-20	1-5





SECOND QUARTER										OSU				NU		
Score										21				7		
FIRST DOWNS										8				3		
RUSHES-YARDS (NET	)									11-44				8-29		
PASSING YDS (NET)										119				20		
Passes Cmp-Att-Int										6-9-0				3-8-0	)	
TOTAL OFFENSE PLA	AYS-YA	RDS								20-163				16-49	9	
Fumble Returns-Yards										0-0				0-0		
Punt Returns-Yards										1-26				0-0		
Kickoff Returns-Yards										1-11				0-0		
Interception Returns-Ya	ards									0-0				0-0		
Punts (Number-Avg)										0-0.0				2-22.	0	
Fumbles-Lost										0-0				1-0		
Penalties-Yards										0-0				1-5		
Possession Time										08:28				06:32	2	
Third-Down Conversion	S									1 of 2				2 of !		
Fourth-Down Conversio										1 of 1				0 of (		
Red-Zone Scores-Chan	-									2-2				0-0		
		оню	ST.								RTHW	ESTERI	J			
Rushing	No.	Gain	Loss	Net	TD	Lg	Avg		Rushing	No.	Gain	Loss	Net	TD	Lg	Avg
TreVeyon Henderson	7	36	1	35	0	12	5.0		Cam Porter	4	17	0	17	0	11	4.2
Quinshon Judkins	3	9	0	9	2	7	3.0		Jack Lausch	3	16	0	16	1	8	5.3
Will Howard	1	0	0	0	0	0	0.0		Caleb Tiernan	0	0	0	0	0	0	0.0
	-	-	·	•	•	•			TEAM	1	0	4	-4	0	0	-4.0
Passing	C-A-	I Y	ds T	D	Long	:	Sack		Passing	C-A-	-	/ds T	D	Long	1	Sack
Will Howard	6-9-0		19 1		34		0		Jack Lausch	3-7-0			0	12		0
					•		-		Calvin Johnson II	0-1-0			0	0		0
Receiving	TAR	No.	Yards	YA	с т	D	Long		Receiving	TAR	No.	Yards	-		TD	Long
Carnell Tate	3	2	39	0	1		25		A.J. Henning	3	2	8		9	0	5
Jeremiah Smith	2	2	26	6	0		14		Bryce Kirtz	1	1	12		3	0	12
Gee Scott Jr.	1	1	34	7			34		Thomas Gordon	1	0	0		0	0	0
Emeka Egbuka	2	1	20	3			20		Jack Lausch	. 1	0	0		0	0	0
Punting	No.	Yds	Avg	Lon		, n20	ТВ		Punting	No.	Yds	Avg	Lo	-	In20	тв
i unung	110.	143	Avg	LON	y II	1120	10		Hunter Renner	1	44	44.0		4	0	0
									TEAM	1	0	0.0		)	0	0
Punt Returns	No.		Yards	т	D				Punt Returns	No.	0	Yards	,	TD		-
David Adolph	1		26		0		26		Fullt Helullis	NO.		Taius			-	.ong
Kick Returns			Yards		<b>D</b>				Kick Returns	No.		Yards		TD		ong
TreVeyon Henderson	<b>No.</b> 1		11		0		ong 1		NICK HEIUIIIS	110.		Tarus		10	L	.ong
Tackles	UA-	٨	Total		acks		TFL		Tackles	UA	٨	Total		Sacks		TFL
Caleb Downs									Josh Fussell							
	1-2		3		0.0		0.0		Braden Turner	2-1		3		0.0		0.0
Jack Sawyer	1-2		3		0.0		0.0			1-		2		0.0		0.0
Cody Simon	1-1		2		0.0		0.0		Greyson Metz	2-0		2		0.0		0.0
Arvell Reese	0-1		1		0.0		0.0		Mac Uihlein	1-1	1	2		0.0		0.0
Qtr Time Scoring P																V-H
2nd 12:34 NU - #12 J		•	•		,											0-7
2nd 06:59 OSU - #1 0					-	,		9								7-7
2nd 04:19 OSU - #1 0	Judkir،	ıs 1 yd i	rush (#38	J.Field	ing kick	<), 2-1	, 00:56									14-7
2nd 00:47 OSU - #17	-															21-7



## **3rd Quarter**

(15:00) #11 L.Akers kickoff 55 yards to the OSU10 #32 T.Henderson return 10 yards to the OSU20 (#9 B.Turner) PENALTY OSU Holding (#13 B.Rodgers) 10 yards from OSU20 to OSU10.

	Ohio	St. drive	starts at 14:55	
			(14:50) No Huddle-Shotgun #1 Q.Judkins rush middle for 3 yards gain to the OSU13 (#90 C.Bastone; #91 A.Hubbard).	
			(14:21) No Huddle-Shotgun #1 Q.Judkins rush middle for 2 yards gain to the OSU15 (#8 D.Turner).	
	3-5	OSU15	(13:48) No Huddle-Shotgun #18 W.Howard pass complete short middle to #4 J.Smith caught at OSU29, for 68 yards to the	P11
			NU17 (#6 R.Fitzgerald; #21 D.Walters), 1ST DOWN.	
	1-10	NU17	(12:56) No Huddle-Shotgun #18 W.Howard pass complete short left to #11 B.Inniss caught at NU13, for 9 yards to the	
			NU08 (#13 J.Fussell; #6 R.Fitzgerald).	_
	2-1	NU08	(12:18) No Huddle-Shotgun #18 W.Howard pass complete short right to #17 C.Tate caught at NU03, for 8 yards to the	P12
			NU00 TOUCHDOWN, clock 12:11, 1ST DOWN.	
F		NU03	#38 J.Fielding kick attempt good (H: #42 J.McGuire, LS: #43 J.Ferlmann).	
			Ohio St. 28, Northwestern 7.	
			5 plays, 90 yards, 02:44	
			(12:11) #38 J.Fielding kickoff 65 yards to the NU00, Touchback.	
			drive starts at 12:11	
	-		(12:10) Shotgun #1 C.Porter rush middle for 0 yards to the NU25 (#20 A.Reese; #33 J.Sawyer).	
	-		(11:26) Shotgun #12 J.Lausch pass incomplete short right to #87 T.Gordon thrown to NU31 broken up by #6 S.Styles.	Do
	3-10	NU25	(11:23) Shotgun #12 J.Lausch pass complete short left to #8 A.Henning caught at NU21, for 10 yards to the NU35 (#3	P9
			L.Styles Jr.), 1ST DOWN.	
	1-10	NU35	(10:41) Shotgun #12 J.Lausch pass complete short left to #1 C.Porter caught at NU36, for 8 yards to the NU43 (#6	
	~ ~		S.Styles), out of bounds.	
	2-2	NU43	(10:02) Shotgun #1 C.Porter rush middle for 3 yards gain to the NU46 (#58 T.Hamilton), 1ST DOWN, PENALTY OSU Face	RXII
	1 10	001100	Mask (#58 T.Hamilton) 15 yards from NU46 to OSU39, 1ST DOWN.	
			(09:26) Shotgun #8 A.Henning rush right for 5 yards gain to the OSU34 (#0 C.Simon).	
	2-5	05034	(08:45) Shotgun #12 J.Lausch pass incomplete short right to #17 B.Kirtz thrown to OSU26 QB hurried by #33 J.Sawyer.	
	0 E	001124	(08:38) Timeout by NU .	
		OSU34 OSU31	(08:32) Shotgun #12 J.Lausch rush left for 3 yards gain to the OSU31 (#6 S.Styles), out of bounds. (08:02) Shotgun #12 J.Lausch rush middle for 3 yards gain to the OSU28 (#6 S.Styles), 1ST DOWN.	R12
	4-/	05031	TUO UZT SHOTOUT # 1Z JET AUSCHTUSHTMODIE TOLS VALOS DAIL TO THE USUZA (#b S. SIVIES), TST DUWN.	812

- 2 J.Lausch rush middle for 3 yards gain to the notgun J28 (#6 S.Styles), 1-10 OSU28 (07:18) Shotgun #12 J.Lausch pass incomplete short middle to #87 T.Gordon thrown to OSU21 broken up by #1 X13 D.Igbinosun PENALTY OSU Pass Interference (#1 D.Igbinosun) 7 yards from OSU28 to OSU21, 1ST DOWN. NO PLAY.
- 1-10 OSU21 (06:04) Shotgun #12 J.Lausch pass complete short middle to #1 C.Porter caught at OSU27, for 3 yards to the OSU18 (#7 J.Hancock).
- (05:24) Shotgun #12 J.Lausch pass complete short left to #88 M.Lang caught at OSU22, for 1 yard loss to the OSU19 (#2 2-7 OSU18 C.Downs).
- 3-8 OSU19 (05:09) Shotgun #1 C.Porter rush middle for 2 yards loss to the OSU21 (#8 L.Ransom).
- 4-10 OSU21 (04:58) Shotgun #12 J.Lausch pass incomplete short middle to #17 B.Kirtz thrown to OSU08 broken up by #1 D.Igbinosun, TURNÓVER ON DOWNS.

13 plays, 54 yards, 07:13

Ohio St. drive starts at 04:58

1-10 OSU21 (04:47) No Huddle-Shotgun #32 T.Henderson rush left for 3 yards gain to the OSU24 (#57 G.Metz).

- 2-7 OSU24 (04:17) No Huddle-Shotgun #32 T.Henderson rush middle for 19 yards gain to the OSU43 (#9 B.Turner; #21 D.Walters), R13 1ST DOWN.
- 1-10 OSU43 (03:44) No Huddle-Shotgun #18 W.Howard pass complete short left to #32 T.Henderson caught at OSU46, for 12 yards to P14 the NU45 (#57 G.Metz), 1ST DOWN. (03:04) No Huddle-Shotgun #1 Q.Judkins rush left for 17 yards gain to the NU28 (#37 M.Uihlein), out of bounds, 1ST 1-10 NU45 R15
- DOWN. 1-10 NU28 (02:32) No Huddle-Shotgun #1 Q.Judkins rush right for 14 yards gain to the NU14 (#21 D.Walters), 1ST DOWN. R16
- 1-10 NU14 (02:12) No Huddle-Shotgun #32 T.Henderson rush middle for 2 yards gain to the NU12 (#91 A.Hubbard).
- NU12 (01:37) No Huddle-Shotgun #4 J.Smith rush left for 2 yards gain to the NU10 (#21 D.Walters).
- 2-8 (00:53) No Huddle-Shotgun #18 W.Howard pass incomplete short left to #4 J.Smith thrown to NU00. NU10 3-6
- NU10 (00:48) #38 J.Fielding field goal attempt from 28 yards GOOD (H: #42 J.McGuire, LS: #43 J.Ferlmann), clock 00:44. 4-6 Ohio St. 31, Northwestern 7.

9 plays, 69 yards, 04:14

(00:44) #38 J.Fielding kickoff 65 yards to the NU00, Touchback.

Northwestern drive starts at 00:44

1-10 NU25 (00:42) Shotgun #6 J.Himon II rush right for 3 yards gain to the NU28 (#2 C.Downs).

2-7 NU28 (00:01) Shotgun Northwestern rush middle for 4 yards loss to the NU24 fumbled by Northwestern at NU24 recovered by NU #12 J.Lausch at NU24, End Of Play.

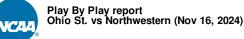
	Time 1st Downs Conversions							ersions			
Summary	Score	Poss	R	Р	Х	Т	3rd	4td	Rushing	Passing	Penalties
Ohio St.	10	07:03	3	3	0	6	1-2	0-0	8-62	4-5-0-97	3-32
Northwestern	0	07:57	2	1	2	5	1-3	1-2	8-11	4-7-0-20	0-0



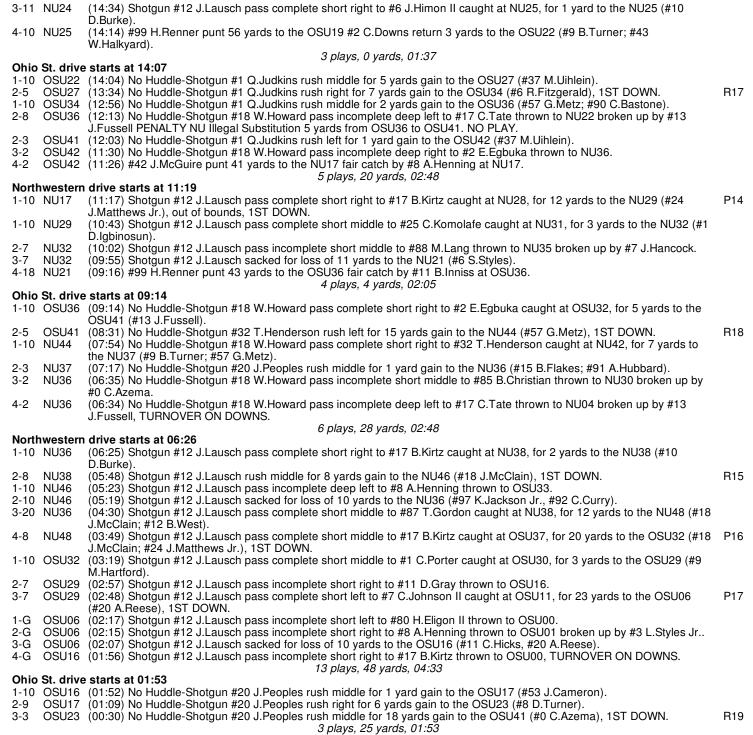


THIRD QUARTER									OSU				NU		
Score									10				0		
FIRST DOWNS									6				5		
RUSHES-YARDS (NET	)								8-62				8-11		
PASSING YDS (NET)									97				20		
Passes Cmp-Att-Int									4-5-0				4-7-0	)	
TOTAL OFFENSE PLA	YS-YAF	rds							13-159				15-31	l	
Fumble Returns-Yards									0-0				0-0		
Punt Returns-Yards									0-0				0-0		
Kickoff Returns-Yards									1-10				0-0		
Interception Returns-Ya	ırds								0-0				0-0		
Punts (Number-Avg)									0-0.0				0-0.0	)	
Fumbles-Lost									0-0				1-0		
Penalties-Yards									3-32				0-0		
Possession Time									07:03				07:57	7	
Third-Down Conversions	s								1 of 2				1 of 3	3	
Fourth-Down Conversion	ns								0 of 0				1 of 2	2	
Red-Zone Scores-Chan	ces								2-2				0-1		
		оню	ST.						NOR	THW	ESTERN	1			
Rushing	No.	Gain	Loss	Net	TD	Lg	Avg	Rushing	No.	Gain	Loss	Net	TD	Lg	Avg
Quinshon Judkins	4	36	0	36	0	17	9.0	Jack Lausch	2	6	0	6	0	3	3.0
TreVeyon Henderson	3	24	0	24	0	19	8.0	A.J. Henning	1	5	0	5	0	5	5.0
Jeremiah Smith	1	2	0	2	0	2	2.0	Joseph Himon II	1	3	0	3	0	3	3.0
								Cam Porter	3	3	2	1	0	3	0.3
Passing	C-A-I	Y	′ds T	D	Long		Sack	Passing	C-A-I	۱	(ds 1	D	Long	J	Sack
Will Howard	4-5-0	9	97	1	68		0	Jack Lausch	4-7-0		20	0	10		0
Receiving	TAR	No.	Yards	YA	С Т	D	Long	Receiving	TAR	No.	Yards	Y	AC	TD	Long
Jeremiah Smith	2	1	68	54	4	0	68	Cam Porter	2	2	11	1	6	0	8
TreVeyon Henderson	1	1	12	9	)	0	12	A.J. Henning	1	1	10	1	4	0	10
Brandon Inniss	1	1	9	5	5	0	9	Marshall Lang	1	1	-1	3	3	0	0
Carnell Tate	1	1	8	3	}	1	8	Thomas Gordon	1	0	0	(	)	0	0
Punting	No.	Yds	Avg	Lon	ng l	In20	тв	Punting	No.	Yds	Avg	Loi	ng	In20	TB
Punt Returns	No.		Yards	1	TD	L	ong	Punt Returns	No.		Yards		TD	L	ong
Kick Returns	No.		Yards	٦	TD	L	ong	Kick Returns	No.		Yards		TD	L	ong
TreVeyon Henderson	1		10		0		10								
Tackles	UA-A	۱.	Total	5	Sacks		TFL	Tackles	UA-A	4	Total	:	Sacks		TFL
Sonny Styles	3-0		3		0.0		0.0	Damon Walters	2-2		4		0.0		0.0
Caleb Downs	2-0		2		0.0		1.0	Aidan Hubbard	1-1		2		0.0		0.0
			1		0.0		0.0	Braden Turner	1-1		2		0.0		0.0
Arvell Reese	0-1														
	0-1 1-0		1		0.0		0.0	Greyson Metz	2-0		2		0.0		0.0
Arvell Reese	1-0		1		0.0		0.0	Greyson Metz	2-0		2		0.0		0.0 <b>V-H</b>
Arvell Reese Cody Simon	1-0 <b>lay</b>	yd pa		18 W.F		(#38			2-0		2		0.0		





#### 4th Quarter



		Time		1st D	owns		Conve	ersions			
Summary	Score	Poss	R	Р	Х	Т	3rd	4td	Rushing	Passing	Penalties
Ohio St.	0	07:29	3	0	0	3	1-3	0-1	9-56	2-5-0-12	0-0
Northwestern	0	07:31	1	3	0	4	1-5	1-2	423	8-14-0-76	1-5





FOURTH QUARTER									OSU				NU			
Score									0				0			
FIRST DOWNS									3				4			
RUSHES-YARDS (NET	<b>[</b> )								9-56				423			
PASSING YDS (NET)									12			76				
Passes Cmp-Att-Int									2-5-0			8-14-0				
TOTAL OFFENSE PLA	AYS-YAF			14-68			18-53									
Fumble Returns-Yards				0-0				0-0								
Punt Returns-Yards				1-3				0-0								
Kickoff Returns-Yards			0-0				0-0									
Interception Returns-Ya	ards		0-0				0-0									
Punts (Number-Avg)				1-41.0				2-49.5								
Fumbles-Lost					0-0				0-0							
Penalties-Yards					0-0				1-5							
Possession Time					07:29				07:31							
Third-Down Conversion	s			1 of 3				1 of 5								
Fourth-Down Conversio	ns								0 of 1				1 of 2	2		
Red-Zone Scores-Chan	ces								0-0				0-1			
OHIO ST.								NOF	ESTERN	1						
Rushing	No.	Gain	Loss	Net	TD	Lg	Avg	Rushing	No.	Gain	Loss	Net	TD	Lg	Avg	
James Peoples	4	26	0	26	0	18	6.5	Jack Lausch	4	8	31	-23	0	8	-5.8	
Quinshon Judkins	4	15	0	15	0	7	3.8									
TreVeyon Henderson	1	15	0	15	0	15	15.0									
Passing	C-A-I	Y	'ds T	D	Long		Sack	Passing	C-A-	l		TD	Long	9	Sack	
Will Howard	2-5-0	) 12 (		0	7	0		Jack Lausch	8-14-0		76	0 23			3	
Receiving	TAR	No.	Yards									-				
TreVeyon Henderson	1		Tarus	YA	C T	D	Long	Receiving	TAR	No.	Yards	YA		TD	Long	
	1	1	7	<b>YA</b> 5			Long 7	Receiving Bryce Kirtz	<b>TAR</b> 4	<b>No.</b> 3		<b>YA</b> 6	C .	<b>TD</b> 0	Long 20	
Emeka Egbuka	2	1 1			C	C	-				Yards		C .		•	
Emeka Egbuka Bennett Christian			7	5		) С	7	Bryce Kirtz	4	3	Yards 34	6	C	0	20	
e e	2	1	7 5	5 9		) ) )	7 5	Bryce Kirtz Calvin Johnson II	4 1	3 1	<b>Yards</b> 34 23	6 5	<b>.c</b>	0 0	20 23	
Bennett Christian	2 1	1 0	7 5 0	5 9 0		) ) )	7 5 0	Bryce Kirtz Calvin Johnson II Thomas Gordon	4 1 1	3 1 1	Yards 34 23 12	6 5 1(	<b>.c</b> .	0 0 0	20 23 12	
Bennett Christian Carnell Tate	2 1 1	1 0 0	7 5 0 0	5 9 0 0	6 C 6 C 7 C 9 C	) ) ) )	7 5 0 0	Bryce Kirtz Calvin Johnson II Thomas Gordon Caleb Komolafe	4 1 1 1	3 1 1 1	Yards 34 23 12 3	6 5 1( 1		0 0 0 0	20 23 12 3	
Bennett Christian Carnell Tate <b>Punting</b>	2 1 1 <b>No.</b>	1 0 0 <b>Yds</b> 41	7 5 0 0 <b>Avg</b>	5 9 0 0 <b>Lon</b> 41	6 C 6 C 7 C 9 C	) ) ) n <b>20</b> 1	7 5 0 0 <b>TB</b>	Bryce Kirtz Calvin Johnson II Thomas Gordon Caleb Komolafe <b>Punting</b>	4 1 1 1 <b>No.</b>	3 1 1 1 <b>Yds</b>	Yards 34 23 12 3 <b>Avg</b>	6 5 1( 1 <b>Lon</b> 56		0 0 0 0 <b>In20</b>	20 23 12 3 <b>TB</b>	
Bennett Christian Carnell Tate <b>Punting</b> Joe McGuire	2 1 1 <b>No.</b> 1	1 0 0 <b>Yds</b> 41	7 5 0 0 <b>Avg</b> 41.0	5 9 0 <b>Lon</b> 41	6 C 0 C 0 C 0 C	) ) ) n <b>20</b> 1	7 5 0 0 <b>TB</b> 0	Bryce Kirtz Calvin Johnson II Thomas Gordon Caleb Komolafe <b>Punting</b> Hunter Renner	4 1 1 1 <b>No.</b> 2	3 1 1 1 <b>Yds</b>	Yards 34 23 12 3 <b>Avg</b> 49.5	6 5 1( 1 <b>Lon</b> 56		0 0 0 0 <b>In20</b>	20 23 12 3 <b>TB</b> 0	
Bennett Christian Carnell Tate Punting Joe McGuire Punt Returns	2 1 1 <b>No.</b> 1 <b>No.</b>	1 0 0 <b>Yds</b> 41	7 5 0 0 <b>Avg</b> 41.0 <b>Yards</b>	5 9 0 <b>Lon</b> 41	6 C 6 C 7 C 7 C 7 C	) ) ) <b>n20</b> 1 <b>L</b>	7 5 0 0 <b>TB</b> 0 ong	Bryce Kirtz Calvin Johnson II Thomas Gordon Caleb Komolafe <b>Punting</b> Hunter Renner	4 1 1 1 <b>No.</b> 2	3 1 1 1 <b>Yds</b>	Yards 34 23 12 3 <b>Avg</b> 49.5	6 5 10 1 <b>Lon</b> 56		0 0 0 <b>In20</b> 0	20 23 12 3 <b>TB</b> 0	
Bennett Christian Carnell Tate Punting Joe McGuire Punt Returns Caleb Downs	2 1 <b>No.</b> 1 <b>No.</b> 1	1 0 <b>Yds</b> 41	7 5 0 4 <b>Avg</b> 41.0 <b>Yards</b> 3	5 9 0 <b>Lon</b> 41 <b>T</b>	6 C 6 C 9	) ) ) <b>n20</b> 1 <b>L</b>	7 5 0 0 <b>TB</b> 0 <b>ong</b> 3	Bryce Kirtz Calvin Johnson II Thomas Gordon Caleb Komolafe <b>Punting</b> Hunter Renner <b>Punt Returns</b>	4 1 1 1 <b>No.</b> 2 <b>No.</b>	3 1 1 <b>Yds</b> 99	Yards 34 23 12 3 <b>Avg</b> 49.5 Yards	6 55 10 1 <b>Lon</b> 56 1	.С	0 0 0 <b>In20</b> 0	20 23 12 3 <b>TB</b> 0 .ong	
Bennett Christian Carnell Tate Punting Joe McGuire Punt Returns Caleb Downs Kick Returns	2 1 <b>No.</b> 1 <b>No.</b> 1 <b>No.</b>	1 0 <b>Yds</b> 41	7 5 0 <b>Avg</b> 41.0 <b>Yards</b> 3 <b>Yards</b>	5 9 0 <b>Lon</b> 41 <b>T</b>	6 C 6 C 7 C 7 C 7 C 7 C 7 C 7 C 7 C 7	) ) ) <b>n20</b> 1 <b>L</b>	7 5 0 0 <b>TB</b> 0 <b>ong</b> 3 ong	Bryce Kirtz Calvin Johnson II Thomas Gordon Caleb Komolafe <b>Punting</b> Hunter Renner <b>Punt Returns</b> Kick Returns	4 1 1 No. 2 No. No.	3 1 1 <b>Yds</b> 99	Yards           34           23           12           3           Avg           49.5           Yards	6 55 10 1 <b>Lon</b> 56 1	IC TD	0 0 0 <b>In20</b> 0	20 23 12 3 <b>TB</b> 0 .ong	
Bennett Christian Carnell Tate Punting Joe McGuire Punt Returns Caleb Downs Kick Returns Tackles	2 1 No. 1 No. UA-	1 0 <b>Yds</b> 41	7 5 0 4 <b>Avg</b> 41.0 <b>Yards</b> 3 <b>Yards</b> Total	5 9 0 <b>Lon</b> 41 <b>T</b>	6 C 9 C 9 C 9 C 9 C 9 C 9 C 9 C 9	) ) ) <b>n20</b> 1 <b>L</b>	7 5 0 0 <b>TB</b> 0 0 0 0 0 0 0 0 0 0 0 0 0 0 0 0 0 0 0	Bryce Kirtz Calvin Johnson II Thomas Gordon Caleb Komolafe <b>Punting</b> Hunter Renner <b>Punt Returns</b> Kick Returns Tackles	4 1 1 No. 2 No. UA-A	3 1 1 <b>Yds</b> 99	Yards           34           23           12           3           49.5           Yards           Yards           Total	6 55 10 1 <b>Lon</b> 56 1	C g rD FD Sacks	0 0 0 <b>In20</b> 0	20 23 12 3 TB 0 .ong TFL	
Bennett Christian Carnell Tate Punting Joe McGuire Punt Returns Caleb Downs Kick Returns Tackles Jaylen McClain	2 1 No. 1 No. UA-/ 1-2	1 0 <b>Yds</b> 41	7 5 0 4 <b>Avg</b> 41.0 <b>Yards</b> 3 <b>Yards</b> <b>Total</b> 3	5 9 0 <b>Lon</b> 41 <b>T</b>	C           C	) ) ) <b>n20</b> 1 <b>L</b>	7 5 0 0 <b>TB</b> 0 <b>ong</b> 3 <b>ong</b> <b>TFL</b> 0.0	Bryce Kirtz Calvin Johnson II Thomas Gordon Caleb Komolafe <b>Punting</b> Hunter Renner <b>Punt Returns</b> Kick Returns Tackles Greyson Metz	4 1 1 No. 2 No. <b>No.</b> UA-/ 1-2	3 1 1 <b>Yds</b> 99	Yards       34       23       12       3       49.5       Yards       Yards       3	6 55 10 1 <b>Lon</b> 56 1	rD 3 3 5 5 5 6 5 6 5 6 5 6 5 6 5 6 5 6 7 5 6 7 5 7 5 7 5 7 5 7 5 7 7 7 7 7 7 7 7 7 7 7 7 7	0 0 0 <b>In20</b> 0	20 23 12 3 TB 0 .ong TFL 0.0	
Bennett Christian Carnell Tate Punting Joe McGuire Punt Returns Caleb Downs Kick Returns Tackles Jaylen McClain Arvell Reese	2 1 <b>No.</b> 1 <b>No.</b> 1 <b>No.</b> <b>UA-</b> 1-2 1-1	1 0 <b>Yds</b> 41	7 5 0 4 <b>Avg</b> 41.0 <b>Yards</b> 3 <b>Yards</b> 3 <b>Yards</b> 3 2	5 9 0 <b>Lon</b> 41 <b>T</b>	C           C	) ) ) <b>n20</b> 1 <b>L</b>	7 5 0 0 <b>TB</b> 0 <b>ong</b> 3 <b>ong</b> <b>TFL</b> 0.0 0.5	Bryce Kirtz Calvin Johnson II Thomas Gordon Caleb Komolafe <b>Punting</b> Hunter Renner <b>Punt Returns</b> Kick Returns Tackles Greyson Metz Braden Turner	4 1 1 No. 2 No. <b>No.</b> <b>UA-</b> / 1-2 0-2	3 1 1 <b>Yds</b> 99	Yards       34       23       12       3       49.5       Yards       Yards       3       2	6 55 10 1 <b>Lon</b> 56 1	IC	0 0 0 <b>In20</b> 0	20 23 12 3 <b>TB</b> 0 .ong TFL 0.0 0.0	

